divinity lights

SKY LIGHT SERIES


SKY LIGHT 1





The Indoor Sky Series by **Divinity Lights** brings the beauty of natural skylights indoors with custom-designed lighting solutions. Using advanced LED technology, these lights replicate the open sky, creating a serene ambiance in any space.


Fully customizable, clients can choose sky patterns, colors, and lighting intensities, making each design unique. From clear skies to sunsets, the options are endless.

In addition to aesthetics, the series enhances well-being by promoting focus and relaxation, perfect for both homes and offices.

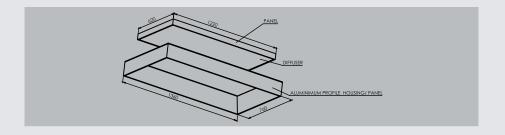








divinity lights



SKY LIGHT SERIES MODULE

DIMENSIONS

Size = 1200x600 / 900x600

WATTAGE

150W / 112W / 119W

CCT

3000K/4000K/5700K/6500K WHITE TUNABLE

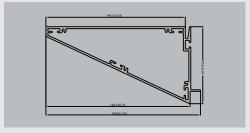
CRI


>80/90/95

MATERIAL & FINISH

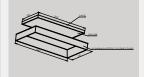
ALUMINIUM WITH CUSTOMIZE FINISH

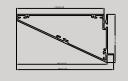












SKY LIGHT 1

The Sky Series Indoor Light by Divinity Lights incorporates several high-quality components to achieve its realistic sky-like effect. Here are the key parts used:

- **LED Panels:** Energy-efficient, long-lasting LED lights are used to mimic the brightness and color variations of the sky.
- **Diffusers:** Specialized diffusers help distribute light evenly, creating a soft, natural glow that replicates the vastness of an open sky.
- Customizable Control Systems: Smart control units allow for adjustments in color temperature, brightness, and sky patterns, offering dynamic lighting options.
- Frame and Mounting: Durable, lightweight materials are used for easy installation and seamless integration with ceiling designs.
- Dynamic Color-Changing Technology: Some systems feature RGB or tunable white LEDs, allowing for shifts between different sky conditions like dawn, dusk, or nighttime.

divinity lights

Quick Info

 $CRI \ge 80/90/95$

3000K/4000K/5700K/6500K

TUNABLE WHITE 2700K-6500K

Up to 100lm/W

ON-OFF/ON-OFF (FLICKER FREE)

DALI-2/DALI-2 DT8/D4i/DALI +

SDCM<3

Control Panel/APP L70 @ 50,000h

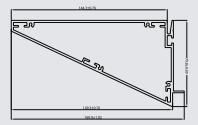
ALUMINIUM WITH SILVER FINISH

Types

Pendant

Single Line Diagram

Pendant



Colours



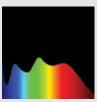




Light distribution

Direct









WAY TO SKY











WAY TO SKY

Product Order Code	System Power	Dimensions	
		DIM	SKY DIM
95017	105W	LXW-570mmX570mm H=73mm	LXW-460mmX460mm
95012	112W	LXW-570mmX570mm H=73mm	LXW-460mmX460mm
950173	119W	LXW-570mmX570mm H=73mm	LXW-460mmX460mm

divinity lights

Order Options

Distribution		
Direct		
Lumen Type	0	
Low	1	
High	2	

CRI		•
>80		1
>90		2
>95		3
Beam Angle		
110°		
Control		
ON-OFF	ψ	1
ON-OFF (FLICKER FREE)		2
DALI-2	(6837)	3
DALI-2 DT8	DT8	4
DALI +	DALID	5
D4i	Di	6
POE (Power Over Ethernet)	POE	7
Mounting Type		
Pendant		1
Material Colour		ं
Black		1
White		2
Grey		3

Accessories

Product Order Code	Accessories Name	Accessories Image
9603-01 ፟፟፟፟፟	LED PCB	OFFICE OF STREET
9603-02	Suspension Wire	0
9603-03	Profile Connector	

divinity lights

Order Options

Lumen Type	
Low	
High	
CCT (Colour Temperature)	
3000K	1
4000K	2
5700K	3
6500K	4
Tunable White 2700K-6500K	5
CRI	
>80	
>90	
>95	

Material Colour

Black

White

Grey





Benefits of Indoor Skylights by Divinity Lights

1. Enhanced Natural Light

Indoor skylights from Divinity Lights significantly increase the amount of natural light in a space, reducing the need for artificial lighting during the day. This creates a brighter, more inviting environment and can improve mood and productivity.

2. Aesthetic Appeal

Divinity Lights skylights add a unique visual element to interiors, creating a sense of openness and connection to the outdoors. They enhance the design of a room, making it feel larger and more spacious.

3. Energy Efficiency

By maximizing natural light, Divinity Lights skylights help lower energy costs. With less reliance on artificial lighting, you'll save on electricity bills, making them an eco-friendly choice for sustainable living.

